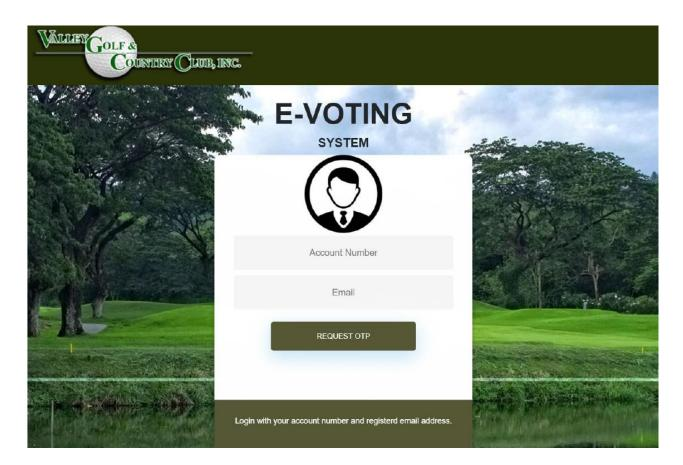
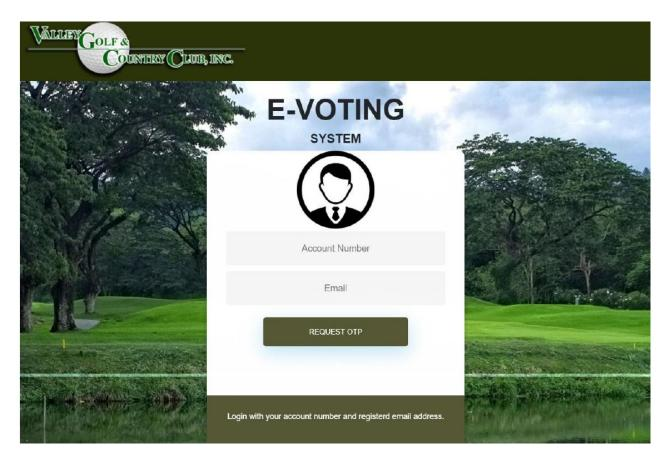
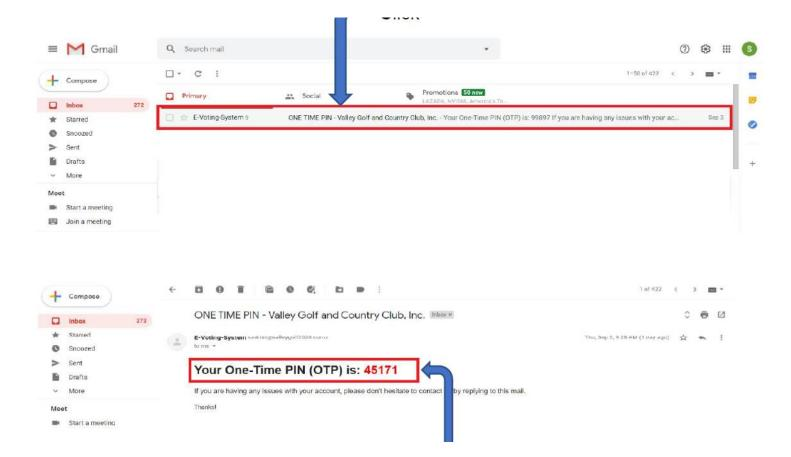
From any browser, like google, safari, edge, internet explorer, chrome. **Please** type valleygolf2020.com, a screen similar to figure below will appear



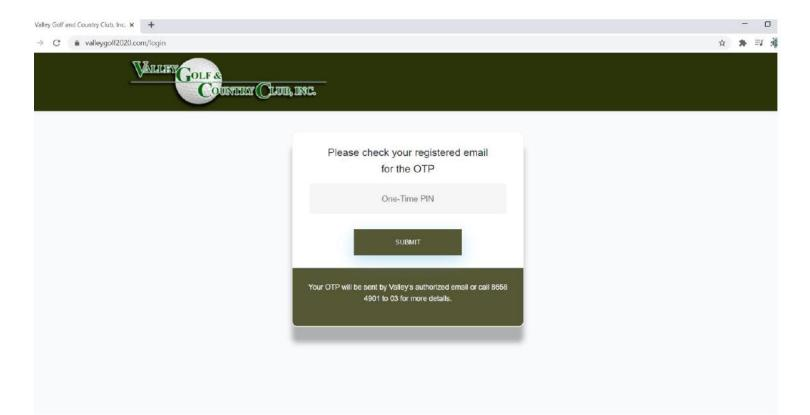


Please type your account number and your registered email address. Click Request OTP

Kindly check your email. Click message from E Voting System to get your one time pin.

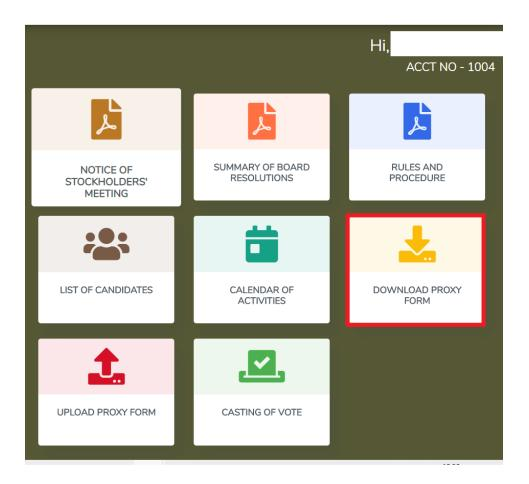


Please type your account number and your registered email address. Click Request OTP



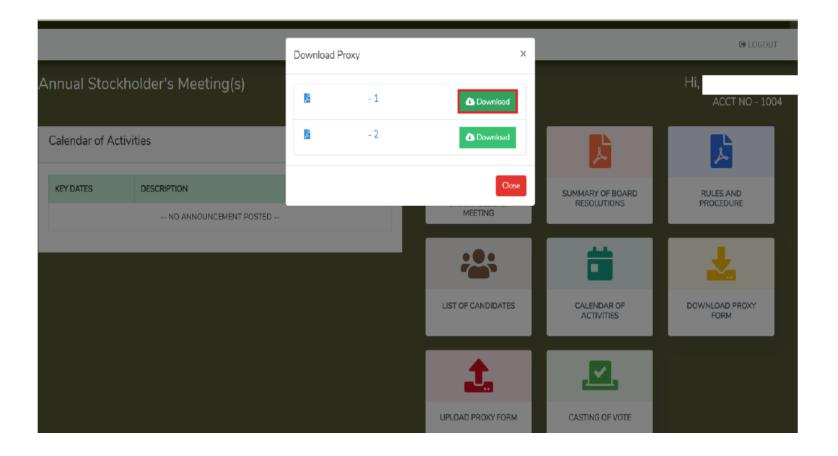
How to download proxy

Click DOWNLOAD PROXY FORM



How to download proxy

A small screen will appear, click download.



How to download proxy

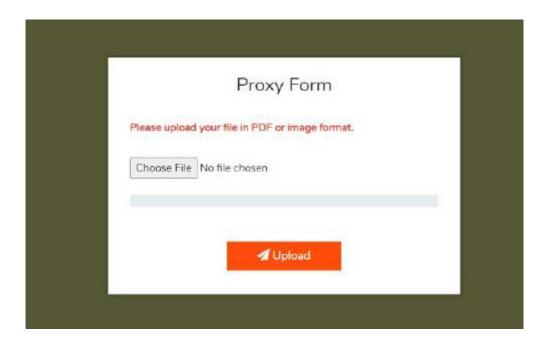
A small screen will appear, click download. A downloaded file will display at bottom of your screen or right click at the start button, click File Explorer then click Downloads.

		Download F	Proxy	×		C LOGOUT
Annual Stockholder's Meeting(s)		B.	-1	C Download		Ні, АССТ NO - 1004
Calendar of Activities		<u>Di</u>	- 2	Download	L	Å
KEY DATES	DESCRIPTION			Close	SUMMARY OF BOARD RESOLUTIONS	RULES AND PROCEDURE
	NO ANNOUNCEMENT POSTED			MEETING		
				:0:	ä	*
				LIST OF CANDIDATES	CALENDAR OF ACTIVITIES	DOWNLOAD PROXY FORM
				1	,	
				UPLOAD PROXY FORM	CASTING OF VOTE	

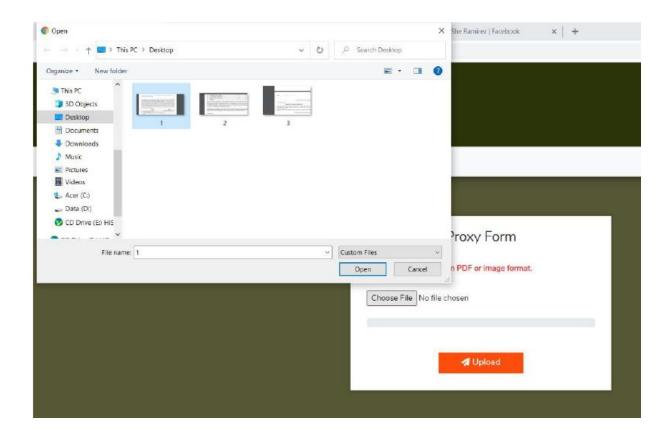
Please click upload.

		<u></u>	
NOTICE OF STOCKHOLDERS' MEETING	SUMMARY OF BOARD RESOLUTIONS	RULES AND PROCEDURE	
		<u></u>	
LIST OF CANDIDATES	CALENDAR OF ACTIVITIES	DOWNLOAD PROXY FORM	
1 .			
UPLOAD PROXY FORM	CASTING OF VOTE		

Please scan the filled up downloaded proxy and upload to our system. Click on Choose File .



A directory will appear, please on location where you stored the scanned proxy form. Then click upload.



Or you can send email directly to <u>admin@valleygolf.com.ph</u>

Thank you.